Bravo ESG 40 Portfolio Factsheet

01/03/2023

Risk Profile Description

The portfolio aims to have 40% exposure to equity and property assets and 60% exposure to Fixed Interest securities. Over the medium to longer term, the 40% exposure to risks and expected rewards of equity ownership should help to deliver moderate, inflation-plus returns. The equity exposure is invested in both UK and overseas equities in both developed and emerging markets. The equity risk is balanced by a 60% allocation to high quality bonds and investment grade bonds.

Bravo ESG is a range of evidence-based, total-return portfolios designed using a systematic discipline, with Environmental, Social and Governance (ESG) front

and centre of the investment process.

The portfolios are defined according to ESG criteria, so investors can see and understand clearly how they are constructed. In addition to understanding the

key aims and objectives, we believe that investors in our ESG solutions should also know what is the composition of the portfolios. The Bravo range has undergone rigorous ESG screening with the fund and portfolio exclusions and objectives listed below:

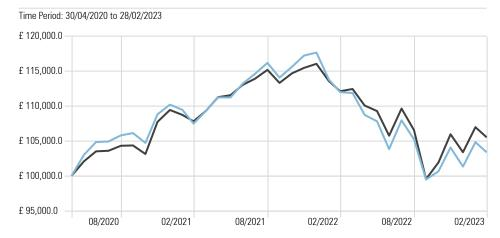
Each fund in the portfolio excludes the following:

- Tobacco Producers
- Controversial Weapons
- Nuclear Weapons

The overall portfolio has the following characteristics:

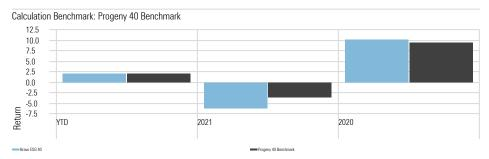
- 50% less CO2 emissions than the MSCI ACWI World Index
- Revenue of no more than 5% from Alcohol sales, Gambling, Civilian Weapons, Nuclear Power and Thermal Coal

Cumulative Bravo ESG 40 returns of £100k invested



Bravo ESG 40 Progeny 40 Benchmark

Calendar Year Returns




Bravo ESG 40 Performance Metrics	Portfolio	Bmark
Max Drawdown	-18.40	-16.53
Best Month %	3.99	4.47
Worst Month %	-5.49	-6.59
Best Quarter	3.85	4.88
Worst Quarter %	-7.20	-5.96

Bravo ESG 40 - Portfolio Information

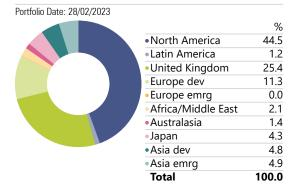
Yield	0.75%
OCF	0.34%
Transaction Charge	0.06%
Investment Management Fee	0.20% + VAT
Rebalance	Quarterly

Benchmark Progeny Benchmark 40*

*Constructed from MSCI and ICE BofA indices



Equity Regional Exposure - Bravo ESG 40



Portfolio Comments

February has seen some mixed performances from key equity markets over the month. However, the leading UK index hit an all-time high in the past 4 weeks. The reason is that this index contains a number of defensive stocks, that are less impacted by the economic climate, along with some companies that provide some inflation-proofing, along with a dependable dividend yield. Also, the majority of its earnings come from overseas, where the strength of the US Dollar against Sterling has made those revenues more valuable when they are translated back.

Turning to US growth assets, the Fed minutes from the Federal Open Market Committee meeting at the start of the month, were released and set the tone for the rest of February. The key takeaways were that inflation "remained well above" the Fed's 2% target, and labour markets "remained very tight, contributing to continuing upward pressures on wages and prices." The markets had started to factor in a reduction in interest rates this year, but on the back of this statement, this seems now less likely, and we saw both equites and bonds fall on the news. Consumer, personal spending and employer data also seemed to support this view.

Keeping with inflation, 24th February marked the one year anniversary since Russia's invasion of Ukraine. The impact of the ongoing conflict continues to be felt around the globe and has put huge pressure on commodities like fuel and energy, causing prices to surge. When coupled with supply chains that were already under strain post-Covid, then this adds to the reason why the inflation story is still strong.

Turning to factor performance, over the month the factor that produced the best return was 'momentum', whilst the 'growth' factor suffered once again. On the back of this, ESG portfolios were impacted over the month, as they remain biased towards growth stocks.

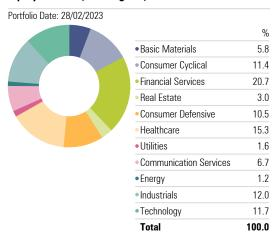
Moving to defensive assets, the change of outlook on inflation weighed on bonds, with both the UK and US 10-year treasuries decreasing in value as yields rose. This takes these the two benchmark bonds back to where they started at the beginning of January.

In summary, the inflation and interest noises are continuing to set the tone for global markets as we move closer to the end of Q1. An all-time high level in the UK has helped sentiment but the test in the short term, will be whether this index can hold onto this new level as we move through March.

Composite Benchmark Disclaimer

Source: MSCI. The MSCI information may only be used for your internal use, may not be reproduced or redisseminated in any form and may not be used as a basis for or a component of any financial instruments or products or indices. None of the MSCI information is intended to constitute investment advice or a recommendation to make (or refrain from making) any kind of investment decision and may not be relied on as such. Historical data and analysis should not be taken as an indication or guarantee of any future performance analysis, forecast or prediction. The MSCI information is provided on an "as is" basis and the user of this information assumes the entire risk of any use made of this information. MSCI, each of its affiliates and each other person involved in or related to compiling, computing or creating any MSCI information (collectively, the "MSCI Parties") expressly disclaims all warranties (including, without limitation, any warranties of originality, accuracy, completeness, timeliness, noninfringement, merchantability and fitness for a particular purpose) with respect to this information. Without limiting any of the foregoing, in no event shall any MSCI Party have any liability for any direct, indirect, special, incidental, punitive, consequential (including, without limitation, lost profits) or any other damages.

Equity Sectors (Morningstar) - Bravo ESG 40



Bravo ESG 40 - Holdings

Holdings	Equity Style Box	Portfolio Weighting %
UBS(Lux)FS Sust Devpmt Bk Bds H GBP Adis		25.54
Amundi IS MSCI World SRI PAB IG C		18.98
Dimensional Global Sstby Fxd Inc GBP Acc		12.38
Dimensional £InflLnkdIntermDurFI GBP Acc		10.88
L&G All Stocks Gilt Index C Acc		9.96
UBS ETF MSCI UK IMI SRI GBP A dis		9.51
Schroder ISF QEP Global ESG C Acc GBP		5.34
iShares MSCI EM SRI ETF USD Acc		4.69
Dimensional Global Sust Cor Eq GBP Dist		2.71

Morningstar Style Box - Bravo ESG 40

Portfolio Date: 28/02/2023



Source ICE Data Indices, LLC is used with permission. ICE® is a registered trade mark of ICE Data Indices, LLC or its affiliates and BofA® is a registered trademark of Bank of America Corporation licensed by Bank of America Corporation and its affiliates and may not be used without BofA's prior written approval. The index data referenced herein is the property of ICE Data Indices, LLC, its affiliates ("ICE Data") and/or its third party suppliers and along with the ICE BofA trademarks, has been licensed for use by Progeny. ICE Data and its Third Party Suppliers accept no liability in connection with the use of such index data or marks. See prospectus for a full copy of the Disclaimer.

The information contained within this document is subject to the UK regulatory regime and is therefore primarily targeted at consumers based in the UK. The value of investments and income from them is not guaranteed, can fall, and you may get back less than you invested. Your capital is therefore always at risk. Past performance is not a guide to future performance. If you invest in currencies other than your own, fluctuations in currency value will mean that the value of your investment will move independently of the underlying asset. Any specific investments mentioned are for illustrative purposes only and this is not intended as investment advice. If you are unsure as to the suitability of any investment or service, please contact a professional adviser or Progeny Asset Management to discuss. The data in the performance metrics table is based on historical performance and is not indicative of future performance which could be better or worse than what is shown. The data contained in this profile is based on portfolio simulation and does not represent the actual portfolio. It is intended to provide an indication of the magnitude and direction of historic returns from a hypothetical portfolio made up of asset class market indices held in comparable proportions to those within the Bravo ESG 40 portfolio

Progeny is a trading style of Progeny Asset Management Limited and is used by various companies within the Progeny group of companies. Progeny Asset Management Limited is a limited company registered in England and Wales with number 09415365. The company's registered address is 1A Tower Square, Leeds, LS1 4DL. Progeny Asset Management Limited is authorised and regulated by the Financial Conduct Authority (No. 740528).