

Risk Profile Description

The portfolio aims to have 80% exposure to Equity and Property assets and 20% exposure to Fixed Interest securities. Over the medium to longer term, the 80% exposure to risks and expected rewards of equity ownership should help to deliver moderate, inflation-plus returns. The equity exposure is invested in both UK and overseas equites in both developed and emerging markets. The equity risk is balanced by a 20% allocation to high-quality bonds and investment grade.

Bravo ESG is a range of evidence-based, total-return portfolios designed using a systematic discipline, with Environmental, Social and Governance (ESG) front and centre of the investment process.

The portfolios are defined according to ESG criteria, so investors can see and understand clearly how they are constructed. In addition to understanding the key aims and objectives, we believe that investors in our ESG solutions should also know what is the composition of the portfolios. The Bravo range has undergone rigorous ESG screening with the fund and portfolio exclusions and objectives listed below:

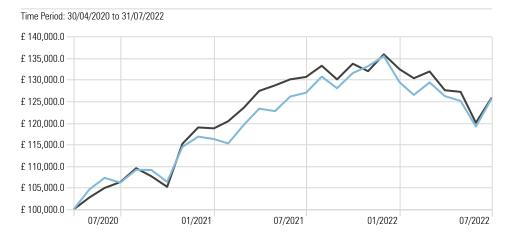
Each fund in the portfolio excludes the following:

- Tobacco Producers
- · Controversial Weapons
- Nuclear Weapons

The overall portfolio has the following characteristics:

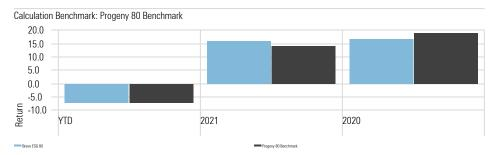
- 50% less CO2 emissions than the MSCI ACWI World Index
- Revenue of no more than 5% from Alcohol sales, Gambling, Civilian Weapons, Nuclear Power and Thermal Coal

Cumulative Bravo ESG 80 returns of £100k invested



- Bravo ESG 80 - Progeny 80 Benchmark

Calendar Year Returns



Bravo ESG 80 Performance Metrics	Portfolio	Bmark
Max Drawdown	-14.70	-13.70
Best Month %	7.64	9.49
Worst Month %	-4.74	-5.64
Best Quarter	7.10	10.53
Worst Quarter %	-7.91	-9.02

Bravo ESG 80 - Portfolio Information

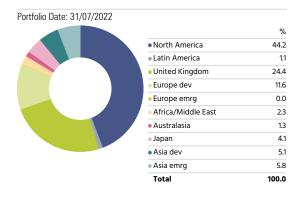
Yield	0.62%
OCF	0.39%
Transaction Charge	0.09%
Investment Management Fee	0.20% + VAT
Rebalance	Quarterly
Benchmark	Progeny Benchmark 80*

*Constructed from MSCI and ICE BofA indices

Asset Allocation - Bravo ESG 80



Equity Regional Exposure - Bravo ESG 80



Portfolio Comments

July was a positive month for growth assets with the major equity markets recovering some of the recent lost ground.

We are going to focus on two key themes from financial markets over the month: technical recession and the rebound in quality growth stocks.

Starting with the US and the world's largest economy, this shrank for the second quarter in a row, triggering talk of a "technical recession". Why? Record-high inflation which has led to aggressive interest rate hikes from the Federal Reserve. This in turn has impacted business and housing demand.

The GDP news came in the same week that the US increased interest rates once again by 0.75 percentage points, for a second straight month. This is the most forced tightening since the 1980s. The reason - US inflation hit 9.1% in June as food and energy prices increased once more.

However, it's worth noting that the Fed is relying on a strong labour market to avoid a recession, so employment data will be under scrutiny over the next few months.

The second theme has been the recovery in quality growth stocks. By the end of the month, we saw better-than-expected results from tech giants Amazon and Apple, showing their financial resilience in a challenging environment.

On the back of this, it is no surprise that growth and quality provided the best factor returns in July. Value still made a positive gain but lagged the other key factors.

Turning to ESG assets, July has seen strong performance in this asset class, largely due to investors driving demand for low yielding and high growth assets. Traditionally 'brown', value style equities, such as tobacco and energy, saw a pull-back in demand as market participants looked to replace their value holdings with growth, in which ESG assets reside.

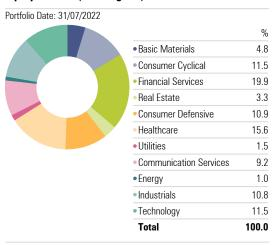
On the defensive side, we have seen a recovery in the prices for 10-year UK and US Treasuries, as fixed interest markets are starting to price in a peak in the future for interest rates.

In summary, financial markets continue to see continued volatility and in the short-term at least, key economic data will be setting the direction for the coming weeks.

Composite Benchmark Disclaimer

Source: MSCI. The MSCI information may only be used for your internal use, may not be reproduced or redisseminated in any form and may not be used as a basis for or a component of any financial instruments or products or indices. None of the MSCI information is intended to constitute investment advice or a recommendation to make (or refrain from making) any kind of investment decision and may not be relied on as such. Historical data and analysis should not be taken as an indication or guarantee of any future performance analysis, forecast or prediction. The MSCI information is provided on an "as is" basis and the user of this information assumes the entire risk of any use made of this information. MSCI, each of its affiliates and each other person involved in or related to compiling, computing or creating any MSCI information (collectively, the "MSCI Parties") expressly disclaims all warranties (including, without limitation, any warranties of originality, accuracy, completeness, timeliness, non-infringement, merchantability and fitness for a particular purpose) with respect to this information. Without limiting any of the foregoing, in no event shall any MSCI Party have any liability for any direct, indirect, special, incidental, punitive, consequential (including, without limitation, lost profits) or any other damages.

Equity Sectors (Morningstar) - Bravo ESG 80



Bravo ESG 80 - Holdings

Holdings	Equity Style Box	Portfolio Weighting %
Amundi IS MSCI World SRI PAB IG C	Ħ	36.59
UBS ETF MSCI UK IMI SRI GBP A dis	=	18.00
Schroder ISF QEP Global ESG C Acc GBP	=	10.45
iShares MSCI EM SRI ETF USD Acc		9.73
UBS(Lux)FS Sust Devpmt Bk Bds H GBP Adis		8.72
Dimensional Global Sust Cor Eq GBP Dist	=	5.23
Dimensional Global Sstby Fxd Inc GBP Acc		4.18
Dimensional £InflLnkdIntermDurFI GBP Acc		3.68
L&G All Stocks Gilt Index C Acc		3.42

Morningstar Style Box - Bravo ESG 80

Portfolio Date: 31/07/2022



Source ICE Data Indices, LLC is used with permission. ICE® is a registered trade mark of ICE Data Indices, LLC or its affiliates and BofA® is a registered trademark of Bank of America Corporation licensed by Bank of America Corporation and its affiliates and may not be used without BofA's prior written approval. The index data referenced herein is the property of ICE Data Indices, LLC, its affiliates ("ICE Data")and/or its third party suppliers and along with the ICE BofA trademarks, has been licensed for use by Progeny. ICE Data and its Third Party Suppliers accept no liability in connection with the use of such index data or marks. See prospectus for a full copy of the Disclaimer.

The information contained within this document is subject to the UK regulatory regime and is therefore primarily targeted at consumers based in the UK. The value of investments and income from them is not guaranteed, can fall, and you may get back less than you invested. Your capital is therefore always at risk. Past performance is not a guide to future performance. If you invest in currencies other than your own, fluctuations in currency value will mean that the value of your investment will move independently of the underlying asset. Any specific investments mentioned are for illustrative purposes only and this is not intended as investment advice. If you are unsure as to the suitability of any investment or service, please contact a professional adviser or Progeny Asset Management to discuss. The data in the performance metrics table is based on historical performance and is not indicative of future performance which could be better or worse than what is shown. The data contained in this profile is based on portfolio simulation and does not represent the actual portfolio. It is intended to provide an indication of the magnitude and direction of historic returns from a hypothetical portfolio made up of asset class market indices held in comparable proportions to those within the Bravo ESG 80 portfolio.

Progeny is a trading style of Progeny Asset Management Limited and is used by various companies within the Progeny group of companies. Progeny Asset Management Limited is a limited company registered in England and Wales with number 09415365. The company's registered address is 1A Tower Square, Leeds, LS1 4DL. Progeny Asset Management Limited is authorised and regulated by the Financial Conduct Authority (No. 740528).