

Risk Profile Description

The portfolio aims to have 80% exposure to Equity and Property assets and 20% exposure to Fixed Interest securities. Over the medium to longer term, the 80% exposure to risks and expected rewards of equity ownership should help to deliver moderate, inflation-plus returns. The equity exposure is invested in both UK and overseas equites in both developed and emerging markets. The equity risk is balanced by a 20% allocation to high-quality bonds and investment grade.

Bravo ESG is a range of evidence-based, total-return portfolios designed using a systematic discipline, with Environmental, Social and Governance (ESG)

and centre of the investment process.

The portfolios are defined according to ESG criteria, so investors can see and understand clearly how they are constructed. In addition to understanding the key aims and objectives, we believe that investors in our ESG solutions should also know what is the composition of the portfolios. The Bravo range has undergone rigorous ESG screening with the fund and portfolio exclusions and objectives listed below:

Each fund in the portfolio excludes the following:

- Tobacco Producers
- **Controversial Weapons**
- **Nuclear Weapons**

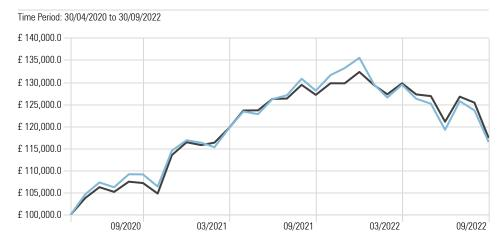
The overall portfolio has the following characteristics:

• 50% less CO2 emissions than the MSCI ACWI World Index

Benchmark

Revenue of no more than 5% from Alcohol sales, Gambling, Civilian Weapons, Nuclear Power and Thermal Coal

Cumulative Bravo ESG 80 returns of £100k invested



Bravo ESG 80 - Portfolio Information

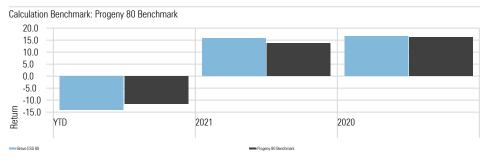
Yield	0.83%
OCF	0.39%
Transaction Charge	0.09%
Investment Management Fee	0.20% + VAT
Rebalance	Quarterly

*Constructed from MSCI and ICE BofA indices

Progeny Benchmark 80*

-Bravo ESG 80 -Progeny 80 Benchmark

Calendar Year Returns

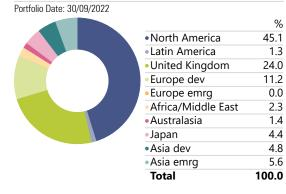


Bravo ESG 80 Performance Metrics	Portfolio	Bmark
Max Drawdown	-14.76	-11.96
Best Month %	7.64	8.31
Worst Month %	-5.80	-6.38
Best Quarter	7.10	8.62
Worst Quarter %	-7.91	-6.70

Asset Allocation - Bravo ESG 80



Equity Regional Exposure - Bravo ESG 80



Portfolio Comments

September has seen some extreme volatility in financial markets, particularly in the UK and we going to look at why markets reacted the way they have over the past few weeks.

Chancellor Kwarteng's mini budget this month was not received well by markets. The long-term cost to the government of funding a surprise higher rate tax cut, saw some investors sell Sterling and UK Government bonds.

This saw Sterling fall to an all-time low against the dollar and created some short-term disfunction in both the currency and the gilt markets. This ultimately led to the Bank of England intervening to buy long-dated gilts to support liability-driven investment funds and defined benefit pension schemes.

Meanwhile on an economic front, the UK is very likely to head into recession (the US has arguably already entered one) and emerge with a K-shaped recovery whereby certain sectors and those at the higher end of income and economic distributions fare relatively better than those at the lower end.

Clearly, higher interest rates will have a direct impact on UK consumers and businesses, further exacerbating an existing cost of living crisis. One positive, however, is that both UK corporates and consumers emerged from covid lockdowns with much healthier balance sheets than pre-pandemic, with a record level of savings balances.

Additionally, the labour market is still tight, with unemployment at historically low levels of 3.6%. These help to offset the impact of generally higher cost of living.

Focusing on growth assets, financial markets are forward-looking discounting machines, i.e. the impact on corporates and their earnings has mostly been baked in and UK valuations are attractive compared to history and peers. What matters more mediumlong term is still the actions of the US Federal Reserve and the general global economic backdrop.

In terms of factor performance over the month, unsurprisingly given the volatility, the Quality factor gave one of the best returns, with growth and small cap the worst performing.

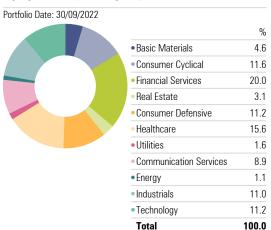
Turning to defensive assets, as mentioned, it was a very difficult month for UK Government bonds. However, a lot of bad news appears to be baked into to pricing and on valuation grounds, bonds are looking as attractively priced as they have in many years.

In summary, volatility will remain elevated for some time. For investors, staying diversified and staying invested is important. There is a lot of noise at the moment and it is important to remember the old adage that it is 'time in the markets' not market timing which is important. At times like these, don't let emotions drive investment decisions.

Composite Benchmark Disclaimer

Source: MSCI. The MSCI information may only be used for your internal use, may not be reproduced or redisseminated in any form and may not be used as a basis for or a component of any financial instruments or products or indices. None of the MSCI information is intended to constitute investment advice or a recommendation to make (or refrain from making) any kind of investment decision and may not be relied on as such. Historical data and analysis should not be taken as an indication or guarantee of any future performance analysis, forecast or prediction. The MSCI information is provided on an "as is" basis and the user of this information assumes the entire risk of any use made of this information. MSCI, each of its affiliates and each other person involved in or related to compiling, computing or creating any MSCI information (collectively, the "MSCI Parties") expressly disclaims all warranties (including, without limitation, any warranties of originality, accuracy, completeness, timeliness, non-infringement, merchantability and fitness for a particular purpose) with respect to this information. Without limiting any of the foregoing, in no event shall any MSCI Party have any liability for any direct, indirect, special, incidental, punitive, consequential (including, without limitation, lost profits) or any other damages.

Equity Sectors (Morningstar) - Bravo ESG 80



Bravo ESG 80 - Holdings

Holdings	Equity Style Box	Portfolio Weighting %
Amundi IS MSCI World SRI PAB IG C	Ħ	36.59
UBS ETF MSCI UK IMI SRI GBP A dis		18.00
Schroder ISF QEP Global ESG C Acc GBP	=	10.45
iShares MSCI EM SRI ETF USD Acc	Ħ	9.73
UBS(Lux)FS Sust Devpmt Bk Bds H GBP Adis		8.72
Dimensional Global Sust Cor Eq GBP Dist	Ħ	5.23
Dimensional Global Sstby Fxd Inc GBP Acc		4.18
Dimensional £InflLnkdIntermDurFI GBP Acc		3.68
L&G All Stocks Gilt Index C Acc		3.42

Morningstar Style Box - Bravo ESG 80

Portfolio Date: 30/09/2022

/lorni	ingstar I	Equity S	tyle Box™	Market Cap	%
	Value	Blend	Growth	Market Cap Giant %	32.8
Large	o			Market Cap Large %	38.6
Ľ				Market Cap Mid %	25.2
Mid				Market Cap Small %	3.1
Small				Market Cap Micro %	0.3

Source ICE Data Indices, LLC is used with permission. ICE® is a registered trade mark of ICE Data Indices, LLC or its affiliates and BofA® is a registered trademark of Bank of America Corporation licensed by Bank of America Corporation and its affiliates and may not be used without BofA's prior written approval. The index data referenced herein is the property of ICE Data Indices, LLC, its affiliates ("ICE Data")and/or its third party suppliers and along with the ICE BofA trademarks, has been licensed for use by Progeny. ICE Data and its Third Party Suppliers accept no liability in connection with the use of such index data or marks. See prospectus for a full copy of the Disclaimer.

The information contained within this document is subject to the UK regulatory regime and is therefore primarily targeted at consumers based in the UK. The value of investments and income from them is not guaranteed, can fall, and you may get back less than you invested. Your capital is therefore always at risk. Past performance is not a guide to future performance. If you invest in currencies other than your own, fluctuations in currency value will mean that the value of your investment will move independently of the underlying asset. Any specific investments mentioned are for illustrative purposes only and this is not intended as investment advice. If you are unsure as to the suitability of any investment or service, please contact a professional adviser or Progeny Asset Management to discuss. The data in the performance metrics table is based on historical performance and is not indicative of future performance which could be better or worse than what is shown. The data contained in this profile is based on portfolio simulation and does not represent the actual portfolio. It is intended to provide an indication of the magnitude and direction of historic returns from a hypothetical portfolio made up of asset class market indices held in comparable proportions to those within the Bravo ESG 80 portfolio.

Progeny is a trading style of Progeny Asset Management Limited and is used by various companies within the Progeny group of companies. Progeny Asset Management Limited is a limited company registered in England and Wales with number 09415365. The company's registered address is 1A Tower Square, Leeds, LS1 4DL. Progeny Asset Management Limited is authorised and regulated by the Financial Conduct Authority (No. 740528).