

Risk Profile Description

This portfolio is likely to contain mainly fixed interest investments from both the UK and overseas. It will invest in medium and higher risk investments, including UK corporate bonds and other higher-income types of global bonds. The main risks to the portfolio is duration risk and credit risk.

Bravo ESG is a range of evidence-based, total-return portfolios designed using a systematic discipline, with Environmental, Social and Governance (ESG) front and centre of the investment process.

The portfolios are defined according to ESG criteria, so investors can see and understand clearly how they are constructed. In addition to understanding the key aims and objectives, we believe that investors in our ESG solutions should also know what is the composition of the portfolios. The Bravo range has undergone rigorous ESG screening with the fund and portfolio exclusions and objectives listed below:

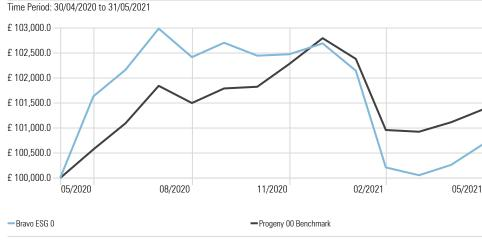
Each fund in the portfolio excludes the following:

- Tobacco Producers
- Controversial Weapons
- Nuclear Weapons

The overall portfolio has the following characteristics:

- 50% less CO2 emissions than the MSCI ACWI World Index
- Revenue of no more than 5% from Alcohol sales, Gambling, Civilian
 Weapons, Nuclear Power and Thermal Coal

Cumulative Bravo ESG 0 returns of £100k invested



Bravo ESG 0 - Portfolio Information

Yield 0.36%

OCF 0.25%

Transaction Charge 0.04%

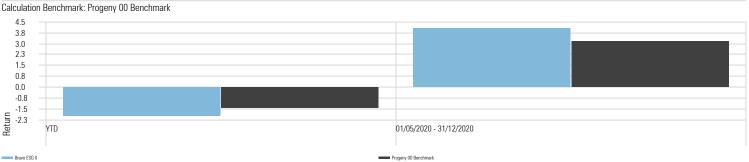
Investment Management Fee 0.20% + VAT

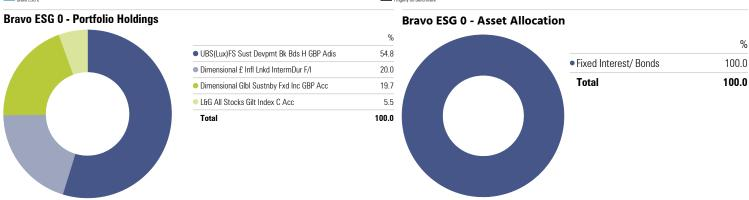
Rebalance Quarterly

Benchmark Progeny Benchmark 00*

*Constructed from MSCI and ICE BofA indices

Calendar Year Returns





Portfolio Comments

As the Bravo ESG portfolios are constructed using a combination of index-tracking and multifactor funds, the monthly portfolio movements are summarised below.

May saw the UK economy take a further step forward, with indoor dining and hotels reopening from the middle of the month. There was also more positive news for the UK with over 70% of adults having now received their first vaccination. May also saw geopolitical news come to the headlines again with the rising tensions between Israel and Palestine, as well as the arrest of the Belarusian journalist Roman Protasevich. Both these incidents caused international concern but did not impact stock markets.

The ESG portfolio performance was helped by most equity markets being positive and fixed interest market flat to slightly up. The portfolio has faced headwinds compared to the benchmark as Tobacco (+2.71%), Oil and gas (+3.75%) and mining (+5.46%) all outperformed the broader market with the ESG portfolio either excluding these sectors or underweight the sectors by design. The technology sector also underperformed over the month down -1.19% which the fund is overweight. ESG portfolios tend to have an overweight to this area as technology companies generally have a higher ESG scores and have products which solve environmental and social issue.

The month saw reduced levels of volatility in European and UK markets, following broadly positive earnings from both regions with the FTSE 100 up 1.08% and EuroSTOXX up 2.70%. The US market saw higher levels of volatility as the inflation question continued throughout May, with sharp falls and rises depending on the economic data being released. Even though the ride wasn't smooth, the S&P 500 finished the month up 0.65%.

Fixed Interest markets were similar to that seen in April, with less volatility than at the start of the year. The US 10-year Treasury fell to 1.62% from 1.65%, with it staying between 1.56% and 1.69% over the month. The UK 10-year Gilt finished the month flat at 0.80%.

Bravo ESG 0 - Holdings

Holdings	Equity Style Box	Portfolio Weighting %
UBS(Lux)FS Sust Devpmt Bk Bds H GBP Adis		54.78
Dimensional £ Infl Lnkd IntermDur F/I		20.00
Dimensional Glbl Sustnby Fxd Inc GBP Acc		19.69
L&G All Stocks Gilt Index C Acc		5.53
Amundi IS Amundi MSCI Wld SRI IG C		0.00
AXA Rosenberg Global Z		0.00
Dimensional Glbl Sust Cor Eq GBP Inc		0.00
iShares MSCI EM SRI ETF USD Acc		0.00
Schroder ISF QEP Global ESG C Acc GBP		0.00
UBS ETF MSCI UK IMI SRI GBP A dis		0.00

Morningstar Style Box - Bravo ESG 0

Portfolio Date: 31/05/2021

Morningstar Fixed Income Style Box™ Fixed Income State

			•	I IACU-IIIC
L	.td	Mod	Ext	Average E
High				Average E
工				Average C
Med				Average P
>				

Average Eff Duration	8.3
Average Eff Maturity	9.0
Average Coupon	1.7
Average Price	-

Bravo ESG 0 Performance Metrics	Portfolio	Bmark
Max Drawdown	-3.09	-2.10
Best Month %	1.64	0.74
Worst Month %	-1.90	-1.39
Best Quarter	0.53	0.99
Worst Quarter %	-2.57	-1.83

Composite Benchmark Disclaimer

Source ICE Data Indices, LLC is used with permission. ICE® is a registered trade mark of ICE Data Indices, LLC or its affiliates and BofA® is a registered trademark of Bank of America Corporation licensed by Bank of America Corporation and its affiliates and may not be used without BofA's prior written approval. The index data referenced herein is the property of ICE Data Indices, LLC, its affiliates ("ICE Data")and/or its third party suppliers and along with the ICE BofA trademarks, has been licensed for use by Progeny. ICE Data and its Third Party Suppliers accept no liability in connection with the use of such index data or marks. See prospectus for a full copy of the Disclaimer.

The information contained within this document is subject to the UK regulatory regime and is therefore primarily targeted at consumers based in the UK. The value of investments and income from them is not guaranteed, can fall, and you may get back less than you invested. Your capital is therefore always at risk. Past performance is not a guide to future performance. If you invest in currencies other than your own, fluctuations in currency value will mean that the value of your investment will move independently of the underlying asset. Any specific investments mentioned are for illustrative purposes only and this is not intended as investment advice. If you are unsure as to the suitability of any investment or service, please contact a professional adviser or Progeny Asset Management to discuss. The data in the performance metrics table is based on historical performance and is not indicative of future performance which could be better or worse than what is shown. The data contained in this profile is based on portfolio simulation and does not represent the actual portfolio. It is intended to provide an indication of the magnitude and direction of historic returns from a hypothetical portfolio made up of asset class market indices held in comparable proportions to those within the Bravo ESG 0 portfolio.

Progeny is a trading style of Progeny Asset Management Limited and is used by various companies within the Progeny group of companies. Progeny Asset Management Limited is a limited company registered in England and Wales with number 09415365. The company's registered address is 1A Tower Square, Leeds, LS1 4DL. Progeny Asset Management Limited is authorised and regulated by the Financial Conduct Authority (No. 740528).

Leeds

1A Tower Square, Leeds, LS1 4DL

Tel: +44 113 467 1596

London

Egyptian House, 170-173 Piccadilly, London, W1J 9EJ

Tel: +44 20 3284 5071