

#### Risk Profile Description

The portfolio aims to have 100% exposure to equity and property assets. Over the medium to longer term, the 100% exposure to risks and expected rewards of equity ownership should help to deliver, inflation-plus returns. The equity exposure is invested in both UK and overseas equities in both developed and emerging markets.

Bravo ESG is a range of evidence-based, total-return portfolios designed using a systematic discipline, with Environmental, Social and Governance (ESG) front and centre of the investment process.

The portfolios are defined according to ESG criteria, so investors can see and understand clearly how they are constructed. In addition to understanding the key aims and objectives, we believe that investors in our ESG solutions should also know what is the composition of the portfolios. The Bravo range has undergone rigorous ESG screening with the fund and portfolio exclusions and objectives listed below:

Each fund in the portfolio excludes the following:

- Tobacco Producers
- Controversial Weapons
- Nuclear Weapons

The overall portfolio has the following characteristics:

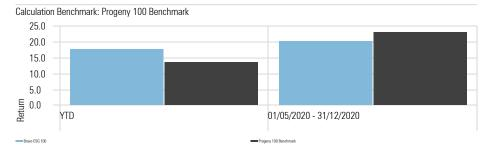
- 50% less CO2 emissions than the MSCI ACWI World Index
- Revenue of no more than 5% from Alcohol sales, Gambling, Civilian
  Weapons, Nuclear Power and Thermal Coal

## Cumulative Bravo ESG 100 returns of £100k invested





# **Calendar Year Returns**



Bravo ESG 100 Performance Metrics	Portfolio	Bmark
Max Drawdown	-6.12	-6.35
Best Month %	9.55	11.73
Worst Month %	-3.13	-2.81
Best Quarter	8.73	12.90
Worst Quarter %	1.91	0.02

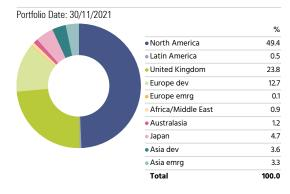
## **Bravo ESG 100 - Portfolio Information**

Diavo Ese los i ortiono imormation				
Yield	0.75%			
OCF	0.41%			
Transaction Charge	0.10%			
Investment Management Fee	0.20% + VAT			
Rebalance	Quarterly			
Benchmark	Progeny Benchmark 100*			
*Constructed from MSCI and	ICF BofA indices			

Constructed from Mischalla ICE BOTA maices



## Equity Regional Exposure - Bravo ESG 100



#### Portfolio Comments

November saw a return of volatility into growth assets, with major world indices down for the month, with the exception of the tech-led stocks. COP 26 was also a major topic throughout November, with world leaders taking to the stage in Glasgow, with hopes of limiting global warming to less than 1.5 degrees centigrade.

Following COP26, the environment was firmly on many investors' minds. More than 40 countries, including 23 new ones, have pledged to phase out coal, the most polluting fossil fuel. Major countries said they would phase it out in the 2030s, with poorer countries committing to the 2040s. This was positive news for environmentally aware investors and seen as a big win. With fossil fuel companies forming an ever-smaller part of mainstream portfolios, the divergence in returns of ESG and mainstream portfolios was limited. ESG portfolios broadly outperformed their mainstream counterparts and the benchmark, with this more prevalent across higher growth asset portfolios.

The month started with spirits still high following a record earnings season for major US firms towards the end of October. A strong recovery in company profits led to valuations approaching record highs. However, the focus turns to the "Omicron" variant of coronavirus, which led to a sell-off in growth assets, following the Thanksgiving holiday, on Black Friday. The efficacy of current vaccines has been called into question, with the CEO of Pfizer concluding it was too early to know how well the current vaccines will fare against Omicron.

This weighed on value companies, particularly those susceptible to the reopening of world economies, with the energy sector (-5.2%) and financials sector (-5.7%) among those the hardest hit. This also weighed heavily on the UK market, with a large component of the market focused on these companies, with the UK's leading index down 3.14%.

However, this wasn't the hardest hit major world market, with Japanese equities down 6.16% and European down 4.01%. The returns were compounded by a strengthening of the US Dollar.

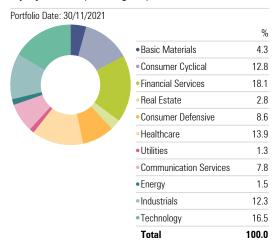
Technology and Consumer Discretionary sectors were the only two in positive territory, with returns of 4.3% and 2.0% respectively. Quality and growth were the two factors in favour for the month, following a flight to safety.

Looking ahead, the coming months will be interesting for bond markets, with tapering on the agenda of policymaker discussions. Jerome Powell has announced it is time to retire the word "transitory", in reference to inflation. The Fed and policymakers have been accused of being opaque in the past, but they have been anything but since the start of the pandemic. The bond market appears to be looking beyond the initial tapering, with a monthly return of -0.26%. If we cast our minds back to 2013 and the talk of tapering, the bond market reacted very differently.

### Composite Benchmark Disclaimer

Source: MSCI. The MSCI information may only be used for your internal use, may not be reproduced or redisseminated in any form and may not be used as a basis for or a component of any financial instruments or products or indices. None of the MSCI information is intended to constitute investment advice or a recommendation to make (or refrain from making) any kind of investment decision and may not be relied on as such. Historical data and analysis should not be taken as an indication or guarantee of any future performance analysis, forecast or prediction. The MSCI information is provided on an "as is" basis and the user of this information assumes the entire risk of any use made of this information. MSCI, each of its affiliates and each other person involved in or related to compiling, computing or creating any MSCI information (collectively, the "MSCI Parties") expressly disclaims all warranties (including, without limitation, any warranties of originality, accuracy, completeness, timeliness, non-infringement, merchantability and fitness for a particular purpose) with respect to this information. Without limiting any of the foregoing, in no event shall any MSCI Party have any liability for any direct, indirect, special, incidental, punitive, consequential (including, without limitation, lost profits) or any other damages.

# Equity Sectors (Morningstar) - Bravo ESG 100



### **Bravo ESG 100 - Holdings**

Holdings	Equity Style Box	Portfolio Weighting %
Amundi IS Amundi MSCI Wld SRI IG C	Ħ	36.25
UBS ETF MSCI UK IMI SRI GBP A dis	Ħ	22.50
Schroder ISF QEP Global ESG C Acc GBP		14.50
AXA Rosenberg Global Z	Ħ	14.50
Dimensional Global Sust Cor Eq GBP Dist		7.25
iShares MSCI EM SRI ETF USD Acc		5.00
Dimensional £InflLnkdIntermDurFI GBP Acc		0.00
Dimensional Global Sstby Fxd Inc GBP Acc		0.00
L&G All Stocks Gilt Index C Acc		0.00
UBS(Lux)FS Sust Devpmt Bk Bds H GBP Adis		0.00

# Morningstar Style Box - Bravo ESG 100

Portfolio Date: 30/11/2021

Morningsta	r Equity S	tyle Box™	Market Cap	%
Value	Blend	Growth	Market Cap Giant %	35.5
-arge	ırge	Market Cap Large %	38.3	
<u></u>	Market Cap Mid %	23.0		
Mid		Market Cap Small %	3.0	
Small			Market Cap Micro %	0.3

The information contained within this document is subject to the UK regulatory regime and is therefore primarily targeted at consumers based in the UK. The value of investments and income from them is not guaranteed, can fall, and you may get back less than you invested. Your capital is therefore always at risk. Past performance is not a guide to future performance. If you invest in currencies other than your own, fluctuations in currency value will mean that the value of your investment will move independently of the underlying asset. Any specific investments mentioned are for illustrative purposes only and this is not intended as investment advice. If you are unsure as to the suitability of any investment or service, please contact a professional adviser or Progeny Asset Management to discuss. The data in the performance metrics table is based on historical performance and is not indicative of future performance which could be better or worse than what is shown. The data contained in this profile is based on portfolio simulation and does not represent the actual portfolio. It is intended to provide an indication of the magnitude and direction of historic returns from a hypothetical portfolio made up of asset class market indices held in comparable proportions to those within the Bravo ESG 100 portfolio.

Progeny is a trading style of Progeny Asset Management Limited and is used by various companies within the Progeny group of companies. Progeny Asset Management Limited is a limited company registered in England and Wales with number 09415365. The company's registered address is 1A Tower Square, Leeds, LS1 4DL. Progeny Asset Management Limited is authorised and regulated by the Financial Conduct Authority (No. 740528).

Egyptian House, 170-173 Piccadilly, London, W1J 9EJ