

Risk Profile Description

The portfolio aims to have 20% exposure to Equity and Property assets and 80% exposure to Fixed Interest securities. Over the medium to longer term, the 20% exposure to risks and expected rewards of equity ownership should help to deliver moderate, inflation-plus returns. The equity exposure is invested in both UK and overseas equities in both developed and emerging markets. The equity risk is balanced by a 80% allocation to high quality bonds and investment grade bonds.

Bravo ESG is a range of evidence-based, total-return portfolios designed using a systematic discipline, with Environmental, Social and Governance (ESG) front and centre of the investment process.

The portfolios are defined according to ESG criteria, so investors can see and understand clearly how they are constructed. In addition to understanding the key aims and objectives, we believe that investors in our ESG solutions should also know what is the composition of the portfolios. The Bravo range has undergone rigorous ESG screening with the fund and portfolio exclusions and objectives listed below:

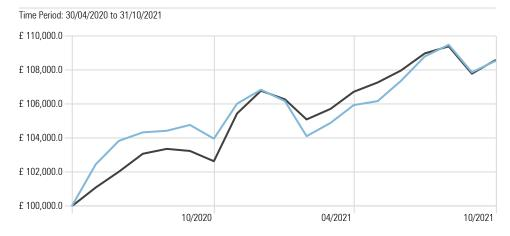
Each fund in the portfolio excludes the following:

- Tobacco Producers
- Controversial Weapons
- Nuclear Weapons

The overall portfolio has the following characteristics:

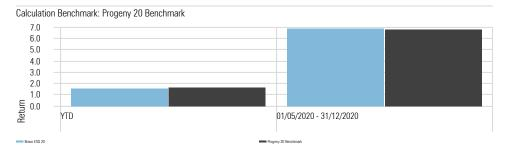
- 50% less CO2 emissions than the MSCI ACWI World Index
- Revenue of no more than 5% from Alcohol sales, Gambling, Civilian
 Weapons, Nuclear Power and Thermal Coal

Cumulative Bravo ESG 20 returns of £100k invested



■Bravo ESG 20 ■ Progeny 20 Benchmark

Calendar Year Returns



Bravo ESG 20 Performance Metrics	Portfolio	Bmark
Max Drawdown	-2.79	-2.23
Best Month %	2.47	2.74
Worst Month %	-1.94	-1.47
Best Quarter	2.35	3.43
Worst Quarter %	-1.83	-1.00

Bravo ESG 20 - Portfolio Information

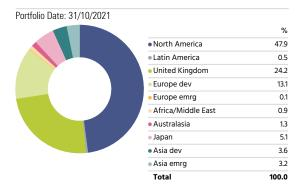
Diavo ESG 20 - Fortiono information				
Yield	0.41%			
OCF	0.30%			
Transaction Charge	0.05%			
Investment Management Fee	0.20% + VAT			
Rebalance	Quarterly			
Benchmark	Progeny Benchmark 20*			

Asset Allocation - Bravo ESG 20

*Constructed from MSCI and ICE BofA indices



Equity Regional Exposure - Bravo ESG 20



Portfolio Comments

October saw a rebound in equity markets following the slight decline in September, with the US, Europe and UK markets all up over 3%. The month was dominated by the continued increase in global energy prices, with OPEC and Russia reluctant to increase production of oil and gas. This was positive for the energy sector but increased concerns around global inflation. We also saw further collaboration around corporation tax with 136 countries agreeing to have a minimum tax rate of 15% which is designed to increase tax revenue from international companies.

In the UK there were no major announcements from the budget which impacted stock markets, but the ONS upgraded the growth and inflation expectations for the UK, with inflation expected to hit over 5%.

All major sectors were positive for the month with Consumer Discretionary, Energy and Technology being the strongest performing. In the US, Technology outperformed the wider US markets, boosted by a rally in the sector.

Looking at factors, Momentum, Growth and Quality were the strongest performing with Value and Small Cap being the worst performing, but still produced positive returns.

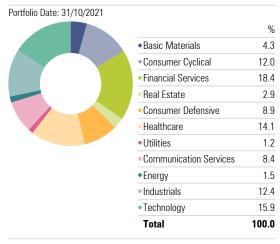
The ESG portfolios were broadly in line with the benchmarks over the month with higher equity portfolios slightly outperforming.

Turning to defensive assets, the Bloomberg Barclays Global Aggregate index, decreased by 1.76% with government bonds outperforming corporate bonds and high yield.

Composite Benchmark Disclaimer

Source: MSCI. The MSCI information may only be used for your internal use, may not be reproduced or redisseminated in any form and may not be used as a basis for or a component of any financial instruments or products or indices. None of the MSCI information is intended to constitute investment advice or a recommendation to make (or refrain from making) any kind of investment decision and may not be relied on as such. Historical data and analysis should not be taken as an indication or quarantee of any future performance analysis, forecast or prediction. The MSCI information is provided on an "as is" basis and the user of this information assumes the entire risk of any use made of this information. MSCI, each of its affiliates and each other person involved in or related to compiling, computing or creating any MSCI information (collectively, the "MSCI Parties") expressly disclaims all warranties (including, without limitation, any warranties of originality, accuracy, completeness, timeliness, non-infringement, merchantability and fitness for a particular purpose) with respect to this information. Without limiting any of the foregoing, in no event shall any MSCI Party have any liability for any direct, indirect, special, incidental, punitive, consequential (including, without limitation, lost profits) or any other damages.

Equity Sectors (Morningstar) - Bravo ESG 20



Bravo ESG 20 - Holdings

Holdings	Equity Style Box	Portfolio Weighting %
Dimensional Glbl Sustnby Fxd Inc GBP Acc		28.88
UBS(Lux)FS Sust Devpmt Bk Bds H GBP Adis		27.01
Dimensional £ Infl Lnkd IntermDur F/I		16.00
L&G All Stocks Gilt Index C Acc		8.11
Amundi IS Amundi MSCI Wld SRI IG C		7.25
UBS ETF MSCI UK IMI SRI GBP A dis		4.50
AXA Rosenberg Global Z	=	2.90
Schroder ISF QEP Global ESG C Acc GBP	=	2.90
Dimensional Glbl Sust Cor Eq GBP Inc	=	1.45
iShares MSCI EM SRI ETF USD Acc		1.00

Morningstar Style Box - Bravo ESG 20

Portfolio Date: 31/10/2021

Mornings	tar Equity S	Style Box™	Market Cap	%
Valu	ue Blend	Growth	Market Cap Giant %	34.6
Large			Market Cap Large %	38.8
			Market Cap Mid %	23.7
Mid			Market Cap Small %	2.6
_			Market Cap Micro %	0.3
Small				

Source ICE Data Indices, LLC is used with permission. ICE® is a registered trade mark of ICE Data Indices, LLC or its affiliates and BofA® is a registered trademark of Bank of America Corporation licensed by Bank of America Corporation and its affiliates and may not be used without BofA's prior written approval. The index data referenced herein is the property of ICE Data Indices, LLC, its affiliates ("ICE Data") and/or its third party suppliers and along with the ICE BofA trademarks, has been licensed for use by Progeny. ICE Data and its Third Party Suppliers accept no liability in connection with the use of such index data or marks. See prospectus for a full copy of the Disclaimer.

The information contained within this document is subject to the UK regulatory regime and is therefore primarily targeted at consumers based in the UK. The value of investments and income from them is not guaranteed, can fall, and you may get back less than you invested. Your capital is therefore always at risk. Past performance is not a guide to future performance. If you invest in currencies other than your own, fluctuations in currency value will mean that the value of your investment will move independently of the underlying asset. Any specific investments mentioned are for illustrative purposes only and this is not intended as investment advice. If you are unsure as to the suitability of any investment or service, please contact a professional adviser or Progeny Asset Management to discuss. The data in the performance metrics table is based on historical performance and is not indicative of future performance which could be better or worse than what is shown. The data contained in this profile is based on portfolio simulation and does not represent the actual portfolio. It is intended to provide an indication of the magnitude and direction of historic returns from a hypothetical portfolio made up of asset class market indices held in comparable proportions to those within the Bravo ESG 20 portfolio.

Progeny is a trading style of Progeny Asset Management Limited and is used by various companies within the Progeny group of companies. Progeny Asset Management Limited is a limited company registered in England and Wales with number 09415365. The company's registered address is 1A Tower Square, Leeds, LS1 4DL. Progeny Asset Management Limited is authorised and regulated by the Financial Conduct Authority (No. 740528).

Tel: +44 113 467 1596

Egyptian House, 170-173 Piccadilly, London, W1J 9EJ