

Risk Profile Description

The portfolio aims to have 90% exposure to Equity and Property assets and 10% exposure to Fixed Interest securities. Over the medium to longer term, the 90% exposure to risks and expected rewards of equity ownership should help to deliver, inflation-plus returns. The equity exposure is invested in both UK and overseas equities in both developed and emerging markets. The equity risk is balanced by a 10% allocation to high-quality bonds and investment grade bonds.

Bravo ESG is a range of evidence-based, total-return portfolios designed using a systematic discipline, with Environmental, Social and Governance (ESG) front and centre of the investment process.

The portfolios are defined according to ESG criteria, so investors can see and understand clearly how they are constructed. In addition to understanding the key aims and objectives, we believe that investors in our ESG solutions should also know what is the composition of the portfolios. The Bravo range has undergone rigorous ESG screening with the fund and portfolio exclusions and objectives listed below:

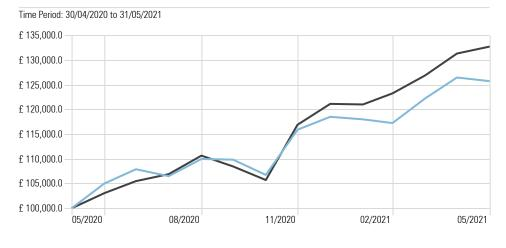
Each fund in the portfolio excludes the following:

- Tobacco Producers
- · Controversial Weapons
- Nuclear Weapons

The overall portfolio has the following characteristics:

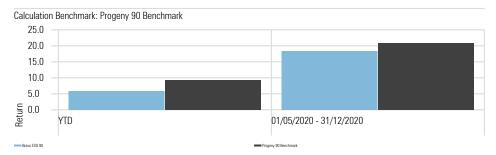
- 50% less CO2 emissions than the MSCI ACWI World Index
- Revenue of no more than 5% from Alcohol sales, Gambling, Civilian
 Weapons, Nuclear Power and Thermal Coal

Cumulative Bravo ESG 90 returns of £100k invested



■Bravo ESG 90 ■ Progeny 90 Benchmark

Calendar Year Returns



Bravo ESG 90 Performance Metrics	Portfolio	Bmark
Max Drawdown	-5.50	-5.73
Best Month %	8.59	10.61
Worst Month %	-2.82	-2.54
Best Quarter	7.91	11.71
Worst Quarter %	1.81	2.82

Bravo ESG 90 - Portfolio Information

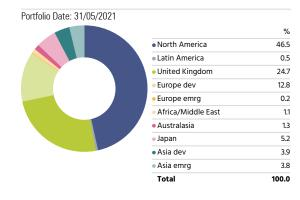
Yield	0.72%
OCF	0.40%
Transaction Charge	0.10%
Investment Management Fee	0.20% + VAT
Rebalance	Quarterly
Benchmark	Progeny Benchmark 90*

*Constructed from MSCI and ICE BofA indices

Bravo ESG 90 - Asset Allocation



Bravo ESG 90 - Equity Regional Exposure



Portfolio Comments

As the Bravo ESG portfolios are constructed using a combination of index-tracking and multifactor funds, the monthly portfolio movements are summarised below.

May saw the UK economy take a further step forward, with indoor dining and hotels reopening from the middle of the month. There was also more positive news for the UK with over 70% of adults having now received their first vaccination. May also saw geopolitical news come to the headlines again with the rising tensions between Israel and Palestine, as well as the arrest of the Belarusian journalist Roman Protasevich. Both these incidents caused international concern but did not impact stock markets.

The ESG portfolio performance was helped by most equity markets being positive and fixed interest market flat to slightly up. The portfolio has faced headwinds compared to the benchmark as Tobacco (+2.71%), Oil and gas (+3.75%) and mining (+5.46%) all outperformed the broader market with the ESG portfolio either excluding these sectors or underweight the sectors by design. The technology sector also underperformed over the month down -1.19% which the fund is overweight. ESG portfolios tend to have an overweight to this area as technology companies generally have a higher ESG scores and have products which solve environmental and social issue.

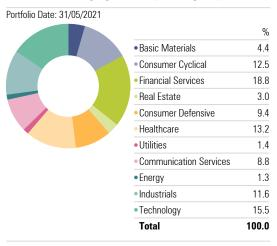
The month saw reduced levels of volatility in European and UK markets, following broadly positive earnings from both regions with the FTSE 100 up 1.08% and EuroSTOXX up 2.70%. The US market saw higher levels of volatility as the inflation question continued throughout May, with sharp falls and rises depending on the economic data being released. Even though the ride wasn't smooth, the S&P 500 finished the month up 0.65%.

Fixed Interest markets were similar to that seen in April, with less volatility than at the start of the year. The US 10-year Treasury fell to 1.62% from 1.65%, with it staying between 1.56% and 1.69% over the month. The UK 10-year Gilt finished the month flat at 0.80%.

Composite Benchmark Disclaimer

Source: MSCI. The MSCI information may only be used for your internal use, may not be reproduced or redisseminated in any form and may not be used as a basis for or a component of any financial instruments or products or indices. None of the MSCI information is intended to constitute investment advice or a recommendation to make (or refrain from making) any kind of investment decision and may not be relied on as such. Historical data and analysis should not be taken as an indication or guarantee of any future performance analysis, forecast or prediction. The MSCI information is provided on an "as is" basis and the user of this information assumes the entire risk of any use made of this information. MSCI, each of its affiliates and each other person involved in or related to compiling, computing or creating any MSCI information (collectively, the "MSCI Parties") expressly disclaims all warranties (including, without limitation, any warranties of originality, accuracy, completeness, timeliness, non-infringement, merchantability and fitness for a particular purpose) with respect to this information. Without limiting any of the foregoing, in no event shall any MSCI Party have any liability for any direct, indirect, special, incidental, punitive, consequential (including, without limitation, lost profits) or any other damages.

Bravo ESG 90 - Equity Sectors (Morningstar)



Bravo ESG 90 - Holdings

Holdings	Equity Style Box	Portfolio Weighting %
Amundi IS Amundi MSCI Wld SRI IG C		32.63
UBS ETF MSCI UK IMI SRI GBP A dis		20.25
AXA Rosenberg Global Z		13.05
Schroder ISF QEP Global ESG C Acc GBP		13.05
Dimensional Glbl Sust Cor Eq GBP Inc		6.52
Dimensional Glbl Sustnby Fxd Inc GBP Acc		5.25
iShares MSCI EM SRI ETF USD Acc		4.50
Dimensional £ Infl Lnkd IntermDur F/I		2.00
L&G All Stocks Gilt Index C Acc		1.48
UBS(Lux)FS Sust Devpmt Bk Bds H GBP Adis		1.27

Morningstar Style Box - Bravo ESG 90

Portfolio Date: 31/05/2021



Source ICE Data Indices, LLC is used with permission. ICE® is a registered trade mark of ICE Data Indices, LLC or its affiliates and BofA® is a registered trademark of Bank of America Corporation licensed by Bank of America Corporation and its affiliates and may not be used without BofA's prior written approval. The index data referenced herein is the property of ICE Data Indices, LLC, its affiliates ("ICE Data")and/or its third party suppliers and along with the ICE BofA trademarks, has been licensed for use by Progeny. ICE Data and its Third Party Suppliers accept no liability in connection with the use of such index data or marks. See prospectus for a full copy of the Disclaimer.

The information contained within this document is subject to the UK regulatory regime and is therefore primarily targeted at consumers based in the UK. The value of investments and income from them is not guaranteed, can fall, and you may get back less than you invested. Your capital is therefore always at risk. Past performance is not a guide to future performance. If you invest in currencies other than your own, fluctuations in currency value will mean that the value of your investment will move independently of the underlying asset. Any specific investments mentioned are for illustrative purposes only and this is not intended as investment advice. If you are unsure as to the suitability of any investment or service, please contact a professional adviser or Progeny Asset Management to discuss. The data in the performance metrics table is based on historical performance and is not indicative of future performance which could be better or worse than what is shown. The data contained in this profile is based on portfolio simulation and does not represent the actual portfolio. It is intended to provide an indication of the magnitude and direction of historic returns from a hypothetical portfolio made up of asset class market indices held in comparable proportions to those within the Bravo ESG 90 portfolio.

Progeny is a trading style of Progeny Asset Management Limited and is used by various companies within the Progeny group of companies. Progeny Asset Management Limited is a limited company registered in England and Wales with number 09415365. The company's registered address is 1A Tower Square, Leeds, LS1 4DL. Progeny Asset Management Limited is authorised and regulated by the Financial Conduct Authority (No. 740528).

London

Tel: +44 20 3284 5071