

Passive 6 Portfolio Factsheet

01/12/2021

Risk Profile Description

This portfolio is likely to contain lower, medium and higher risk investments, including cash, government bonds, UK corporate bonds and other higherincome types of global bonds as well as UK commercial property. It will also be expected to contain some higher-risk investments such as shares, but held mainly in UK and other developed markets, and a small amount in other higher-risk investments such as shares in emerging markets.

Cumulative P6 returns of £100k invested

wtfalia Inf п ...

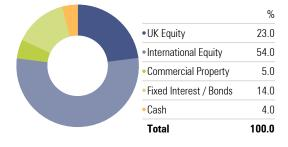
£ 182,500.0 £ 175,000.0 £ 167,500.0 £ 160,000.0 £ 152,500.0 £ 145,000.0		
£ 167,500.0 £ 160,000.0 £ 152,500.0		
£ 160,000.0 £ 152,500.0		
£ 152,500.0		
£ 145,000.0		
£ 137,500.0		\mathbb{N}
£ 130,000.0	\sim	-V/
£ 122,500.0	V	-V
£ 115,000.0		
£ 107,500.0		
£ 100,000.0		
£ 92,500.0		
2017	2019	2021

-Progeny 80 Benchmark

P6 - Portfolio Information	
Yield	1.87%
OCF	0.12%
Transaction Charge	0.05%
Investment Management Fee	0.15% + VAT
Rebalance	Quarterly
Benchmark	Progeny 80 Benchmark *

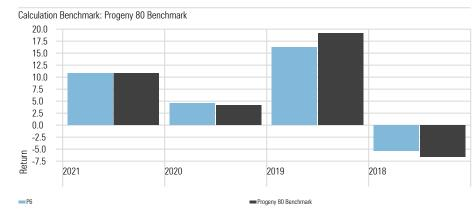
*Constructed from MSCI and ICE BofA indices

Asset Allocation - P6



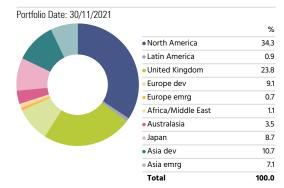
Calendar Year Returns

-P6

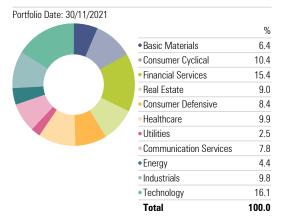


P6 Performance Metrics	Portfolio	Bmark
Max Drawdown	-23.39	-27.40
Best Month %	8.05	9.49
Worst Month %	-10.23	-11.78
Best Quarter	13.03	12.10
Worst Quarter %	-15.67	-17.96

Equity Regional Exposure - P6



Equity Sectors (Morningstar) - P6



Portfolio Comments

November saw a return of volatility into growth assets, with major world indices down for the month, with the exception of the tech-led stocks. COP 26 was also a major topic throughout November, with world leaders taking to the stage in Glasgow, with hopes of limiting global warming to less than 1.5 degrees centigrade.

The month started with spirits still high following a record earnings season for major US firms towards the end of October. A strong recovery in company profits led to valuations approaching record highs. However, the focus turns to the "Omicron" variant of coronavirus, which led to a sell-off in growth assets, following the Thanksgiving holiday, on Black Friday. The efficacy of current vaccines has been called into question, with the CEO of Pfizer concluding it was too early to know how well the current vaccines will fare against Omicron.

This weighed on value companies, particularly those susceptible to the reopening of world economies, with the energy sector (-5.2%) and financials sector (-5.7%) among those the hardest hit. This also weighed heavily on the UK market, with a large component of the market focused on these companies, with the UK's leading index down 3.14%.

However, this wasn't the hardest hit major world market, with Japanese equities down 6.16% and European down 4.01%. The returns were compounded by a strengthening of the US Dollar.

Technology and Consumer Discretionary sectors were the only two in positive territory, with returns of 4.3% and 2.0% respectively. Quality and growth were the two factors in favour for the month, following a flight to safety.

Looking ahead, the coming months will be interesting for bond markets, with tapering on the agenda of policymaker discussions. Jerome Powell has announced it is time to retire the word "transitory", in reference to inflation. The Fed and policymakers have been accused of being opaque in the past, but they have been anything but since the start of the pandemic. The bond market appears to be looking beyond the initial tapering, with a monthly return of -0.26%. If we cast our minds back to 2013 and the talk of tapering, the bond market reacted very differently.

Composite Benchmark Disclaimer

Source: MSCI. The MSCI information may only be used for your internal use, may not be reproduced or redisseminated in any form and may not be used as a basis for or a component of any financial instruments or products or indices. None of the MSCI information is intended to constitute investment advice or a recommendation to make (or refrain from making) any kind of investment decision and may not be relied on as such. Historical data and analysis should not be taken as an indication or guarantee of any future performance analysis, forecast or prediction. The MSCI information is provided on an "as is" basis and the user of this information assumes the entire risk of any use made of this information. MSCI, each of its affiliates and each other person involved in or related to compiling, computing or creating any MSCI information (collectively, the "MSCI Parties") expressly disclaims all warranties (including, without limitation, any warranties of originality, accuracy, completeness, timeliness, non-infringement, merchantability and fitness for a particular purpose) with respect to this information. Without limiting any of the foregoing, in no event shall any MSCI Party have any liability for any direct, indirect, special, incidental, punitive, consequential (including, without limitation, lost profits) or any other damages.

P6 - Ho	ldings
---------	--------

re neidings		
Holdings	Equity Style Box	Portfolio Weighting %
Vanguard FTSE UK All Shr Idx Unit Tr£Acc		23.00
HSBC American Index C Acc		22.00
Fidelity Index Emerging Markets P Acc		10.00
L&G Sterling Corporate Bond Index I Acc		10.00
iShares Pacific ex Jpn Eq Idx (UK) H Acc		9.00
Fidelity Index Japan P Acc		7.00
HSBC European Index Accumulation C		6.00
iShares Glb Prpty Secs Eq Idx (UK) H Acc		5.00
L&G Cash Trust I Acc		4.00
Vanguard Glb Bd Idx £ H Acc		4.00

Morningstar Style Box - P6

Portfolio Date	e: 30/11/202	1		
Morningst	ar Equity S	Style Box ⁺	[™] Market Cap	%
Value	Blend	Growth	Market Cap Giant %	45.5
a			Market Cap Large %	33.2
Large			Market Cap Mid %	18.4
-			Market Cap Small %	2.6
Mid			Market Cap Micro %	0.4
Small				

Source ICE Data Indices, LLC is used with permission. ICE[®] is a registered trade mark of ICE Data Indices, LLC or its affiliates and BofA[®] is a registered trademark of Bank of America Corporation licensed by Bank of America Corporation and its affiliates and may not be used without BofA's prior written approval. The index data referenced herein is the property of ICE Data Indices, LLC, its affiliates ("ICE Data") and/or its third party suppliers and along with the ICE BofA trademarks, has been licensed for use by Progeny. ICE Data and its Third Party Suppliers accept no liability in connection with the use of such index data or marks. See prospectus for a full copy of the Disclaimer.

The information contained within this document is subject to the UK regulatory regime and is therefore primarily targeted at consumers based in the UK. The value of investments and income from them is not guaranteed, can fall, and you may get back less than you invested. Your capital is therefore always at risk. Past performance is not a guide to future performance. If you invest in currencies other than your own, fluctuations in currency value will mean that the value of your investment will move independently of the underlying asset. Any specific investments mentioned are for illustrative purposes only and this is not intended as investment advice. If you are unsure as to the suitability of any investment or service, please contact a professional adviser or Progeny Asset Management to discuss. The data in the performance metrics table is based on historical performance and is not indicative of future performance which could be better or worse than what is shown. Performance is calculated by reference to historic Dynamic Planner asset allocations and back tested using the current methodology using data from Morningstar.

Progeny is a trading style of Progeny Asset Management Limited and is used by various companies within the Progeny group of companies. Progeny Asset Management Limited is a limited company registered in England and Wales with number 09415365. The company's registered address is 1A Tower Square, Leeds, LS1 4DL. Progeny Asset Management Limited is authorised and regulated by the Financial Conduct Authority (No. 740528).

London

Leeds 1A Tower Square, Leeds, LS1 4DL Tel: +44 113 467 1596

Egyptian House, 170-173 Piccadilly, London, W1J 9EJ Tel: +44 20 3284 5071