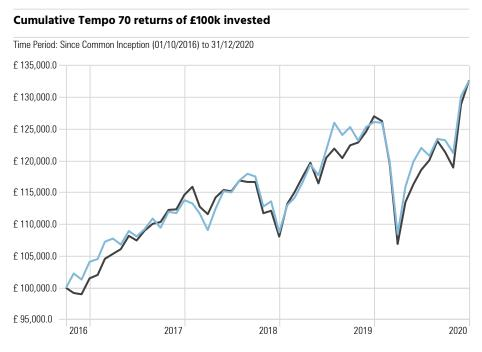

Tempo 70 Portfolio Factsheet



Risk Profile Description

The portfolio aims to have 70% exposure to equity and property assets and 30% exposure to Fixed Interest securities. Over the medium to longer term, the 70% exposure to risks and expected rewards of equity ownership should help to deliver moderate, inflation-plus returns. The equity exposure is invested in both UK equities and overseas equity in both developed and emerging markets. The equity risk is balanced by a 30% allocation to high-quality bonds and investment grade.





Tempo 70 - Portfolio Information

Tempo 70 - Asset Allocation

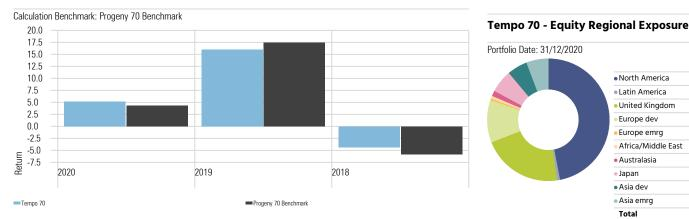
-Tempo 70 -Progeny 70 Benchmark

% • Fixed Interest / Bonds 30.0 UK Equity 15.7 International Equity 50.8 Commercial Property 3.5

Total

100.0

Calendar Year Returns



%	
47.0	North America
0.7	Latin America
21.3	 United Kingdom
11.3	• Europe dev
0.4	• Europe emrg
0.8	 Africa/Middle East
1.4	 Australasia
6.0	Japan
5.3	Asia dev
5.8	Asia emrg
100.0	Total

Portfolio	Bmark
-21.29	-24.42
7.36	8.37
-9.58	-10.63
12.53	10.92
-14.01	-15.84
	-21.29 7.36 -9.58 12.53

Portfolio Date: 31/12/2020		
		%
	Basic Materials	6.2
	Consumer Cyclical	11.2
	 Financial Services 	14.9
	Real Estate	8.0
	Consumer Defensive	8.6
	Healthcare	10.7
	 Utilities 	2.6
	 Communication Services 	8.1
	Energy	4.0
	 Industrials 	11.3
	 Technology 	14.5
	Total	100.0

Portfolio Comments

As the Tempo portfolios are constructed using a combination of index-tracking and multifactor funds, the monthly portfolio movements are summarised below.

December saw the equity markets focus on BREXIT and the new strain of the Coronavirus, which emerged in the UK. After four and a half years, an 11th hour agreement was finally reached between the UK and the EU with the new relationship starting on the 1st January 2021. The deal was more positive for trade than expected, with no physical barriers. However the deal was less favourable for financial services than was hoped, and further negotiations are required. The UK stock market reacted positively to this news with the FTSE 250 up 3.36% in December and FTSE 100 up 1.36%. The biggest movement off the back of the BREXIT deal was currency, with Sterling up to 1.37 against the Dollar which was the highest level in over two years.

A new strain of the Coronavirus was also detected in the UK which transmits more easily than the first strain. This caused further lockdowns in the UK with the majority of Europe already under tighter restrictions. There was increased volatility in the markets, however they continued to look through this with the focus being on the roll out of the vaccine. On the back of this positive news, the US market was up 2.65% for the month and European markets up 0.81%. Emerging Markets were the biggest beneficiaries up 5.9%, with Asian Equities up 2.41%.

With investors favouring Equity markets in December, Fixed Interest markets were relatively flat for the month with US treasuries down 2%. Riskier corporate bonds performed similarly, with most indices down around 1% for the month. UK Gilts were the exception, up nearly 1% after the positive Brexit news.

Composite Benchmark Disclaimer

Source: MSCI. The MSCI information may only be used for your internal use, may not be reproduced or redisseminated in any form and may not be used as a basis for or a component of any financial instruments or products or indices. None of the MSCI information is intended to constitute investment advice or a recommendation to make (or refrain from making) any kind of investment decision and may not be relied on as such. Historical data and analysis should not be taken as an indication or guarantee of any future performance analysis, forecast or prediction. The MSCI information is provided on an "as is" basis and the user of this information assumes the entire risk of any use made of this information. MSCI, each of its affiliates and each other person involved in or related to compiling, computing or creating any MSCI information (collectively, the "MSCI Parties") expressly disclaims all warranties (including, without limitation, any warranties of originality, accuracy, completeness, timeliness, non-infringement, merchantability and fitness for a particular purpose) with respect to this information. Without limiting any of the foregoing, in no event shall any MSCI Party have any liability for any direct, indirect, special, incidental, punitive, consequential (including, without limitation, lost profits) or any other damages.

Tempo 70 - Holdings

	Equity	Portfolio
Holdings	S Style Weig	
	Box	
Vanguard Glb Bd ldx £ H Acc		15.75
HSBC American Index C Acc		11.58
HSBC US Multi-Factor Eq Instl A Acc		10.11
Dimensional Global Small Coms GBP Acc		6.34
Dimensional Global Value £ Acc		6.34
Vanguard FTSE UK All Shr Idx Unit Tr£Acc	Ħ	6.30
Dimensional £ Infl Lnkd IntermDur F/I		6.00
Invesco UK Enhanced Index UK Y Acc		5.52
L&G All Stocks Gilt Index I Acc		4.43
L&G Sterling Corporate Bond Index I Acc		3.82
iShares Glb Prpty Secs Eq Idx (UK) H Acc		3.50
Fidelity Index Emerging Markets P Acc		3.25
Dimensional Emerging Mkts Core Eq Acc		2.84
HSBC European Index Accumulation C		2.67
ASI European Equity Enhanced Index B Acc		2.33
Dimensional UK Smlr Coms Acc		1.96
Dimensional UK Value Acc		1.96
Fidelity Index Japan P Acc		1.53
ASI Japan Equity Enhanced Index B Acc		1.34
iShares Pacific ex Jpn Eq Idx (UK) H Acc		1.30
ASI Asia Pacific Equity Enh Index B Acc		1.13

Morningstar Style Box - Tempo 70

Portfolio Date: 31/12/2020

Morningstar	Equity S	tyle Box™	' Market Cap	%
Value	Blend	Growth	Market Cap Giant %	36.9
Large			Market Cap Large %	29.1
			Market Cap Mid %	24.4
Mid			Market Cap Small %	7.8
Small N			Market Cap Micro %	1.8

Source ICE Data Indices, LLC is used with permission. ICE® is a registered trade mark of ICE Data Indices, LLC or its affiliates and BofA® is a registered trademark of Bank of America Corporation licensed by Bank of America Corporation and its affiliates and may not be used without BofA's prior written approval. The index data referenced herein is the property of ICE Data Indices, LLC, its affiliates ("ICE Data") and/or its third party suppliers and along with the ICE BofA trademarks, has been licensed for use by Progeny. ICE Data and its Third Party Suppliers accept no liability in connection with the use of such index data or marks. See prospectus for a full copy of the Disclaimer.

The information contained within this document is subject to the UK regulatory regime and is therefore primarily targeted at consumers based in the UK. The value of investments and income from them is not guaranteed, can fall, and you may get back less than you invested. Your capital is therefore always at risk. Past performance is not a guide to future performance. If you invest in currencies other than your own, fluctuations in currency value will mean that the value of your investment will move independently of the underlying asset. Any specific investments mentioned are for illustrative purposes only and this is not intended as investment advice. If you are unsure as to the suitability of any investment or service, please contact a professional adviser or Progeny Asset Management to discuss. The data in the performance metrics table is based on historical performance and is not indicative of future performance which could be better or worse than what is shown. The data contained in this profile is based on portfolio simulation and does not represent the actual portfolio. It is intended to provide an indication of the magnitude and direction of historic returns from a hypothetical portfolio made up of asset class market indices held in comparable proportions to those within the Tempo 70 portfolio.

Progeny is a trading style of Progeny Asset Management Limited and is used by various companies within the Progeny group of companies. Progeny Asset Management Limited is a limited company registered in England and Wales with number 09415365. The company's registered address is 1A Tower Square, Leeds, LS1 4DL. Progeny Asset Management Limited is authorised and regulated by the Financial Conduct Authority (No. 740528).

Tel: +44 20 3284 5071